





About Career Opportunities Departments Business & Community Foundation

Home/ Online Orientation

Online Orientation

New Student Orientation

After completion of the admissions application, all new students are required to complete the "New Student Orientation." The orientation will help you become familiar with college life, understand what is expected from you as a student, and learn about college programs and services that will help you succeed in college.

The orientation will take approximately 30 to 45 minutes to complete. We encourage you to carefully review each section of the orientation as it will provide you with valuable information to help you succeed in college.

Please note:

- The Online Orientation will be available for RTG students beginning December 1st at 7:00
 a.m. You will receive information at a later time on how to access the online orientation.

 Please note, if you complete the existing online orientation prior to December 1st at 7:00
 a.m., you will not receive credit for the orientation.
- If you currently have an orientation hold, completing the orientation will clear your orientation hold within 2 business days, Monday - Friday.

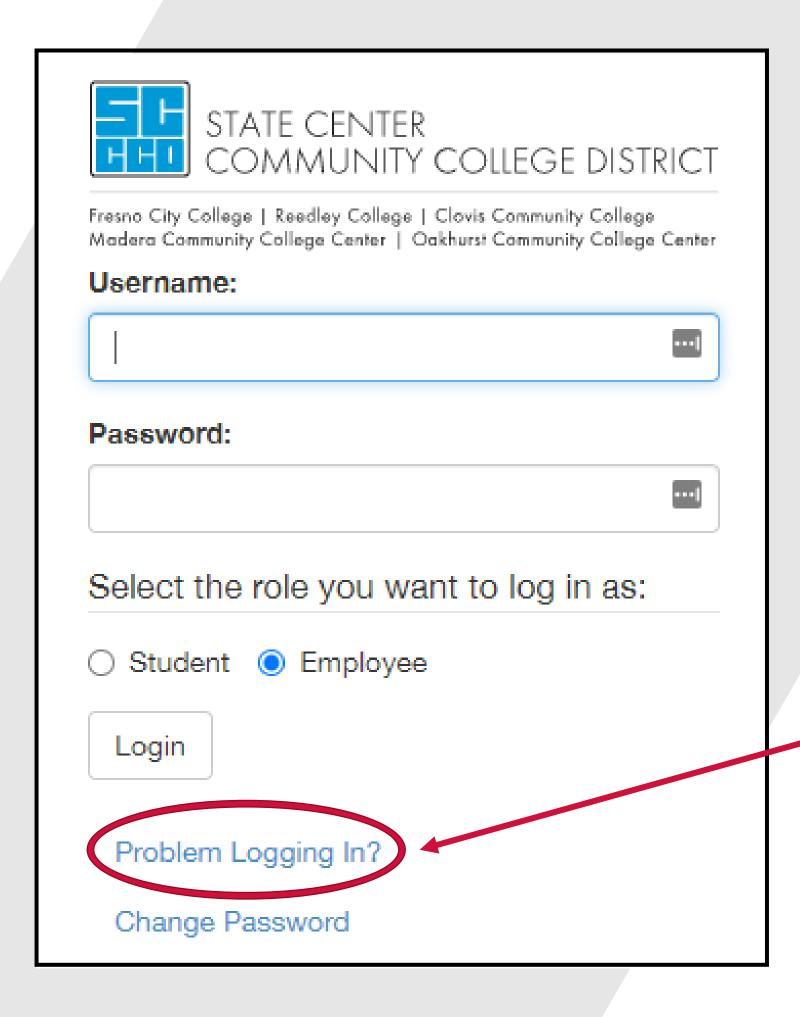
To access the online orientation please click the link below:

Online Orientation

GO TO THE ORIENTATION WEBPAGE

Visit <u>scccd.edu/orientation</u> to access the online orientation

Click on the "Online Orientation" link in the gray box.



LOG IN WITH YOUR SCCDID

Login to your student account using the information in your Admissions Acknowledgement email.

Having problems? If you logged into your student portal before and updated your Communication Preferences, you can click on the "Problem Logging In?" link to recover your password.

If you are still having issues logging in, contact the Student Systems Support Call Center at 559.499.6070 for help.

Enroll in STUDENT SUCCESS ORIENTATION

You are enrolling in STUDENT SUCCESS ORIENTATION

View Privacy Policy ₽



Enroll in STUDENT SUCCESS ORIENTATION

You have successfully enrolled in STUDENT SUCCESS ORIENTATION.

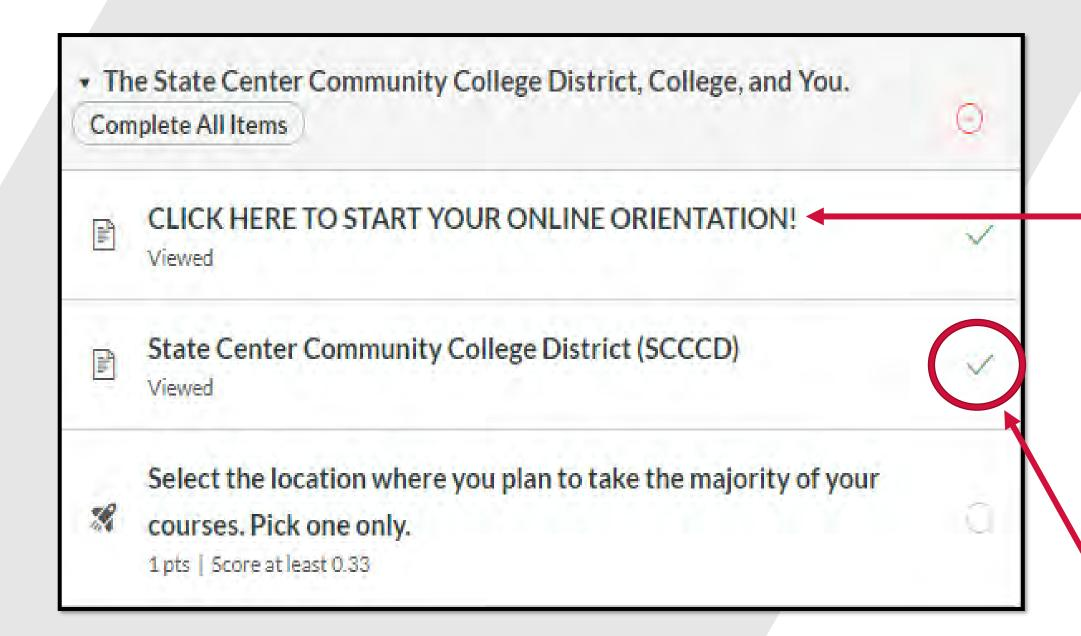


ENROLL IN THE ORIENTATION

After logging in, you will be taken to Canvas, FCC's online class system.

Click on the "Enroll in Course" button.

Then, click on the "Go to the Course" button.



COMPLETE THE ORIENTATION

Start your orientation by clicking on the "Click Here to Start Your Online Orientation" section.

Complete each section and answer the quiz/questions correctly to advance to the next section.

A green checkmark will appear next to each section you have successfully completed.

Student Success Online Orientation



Congratulations you completed the SCCCD Student Success online orientation and have received a general overview of the SCCCD, Fresno City College, Reedley College, and Clovis Community College. We look forward to assisting you achieve success!

You are almost done, select and complete the <u>Online Orientation</u>
<u>Survey</u>.

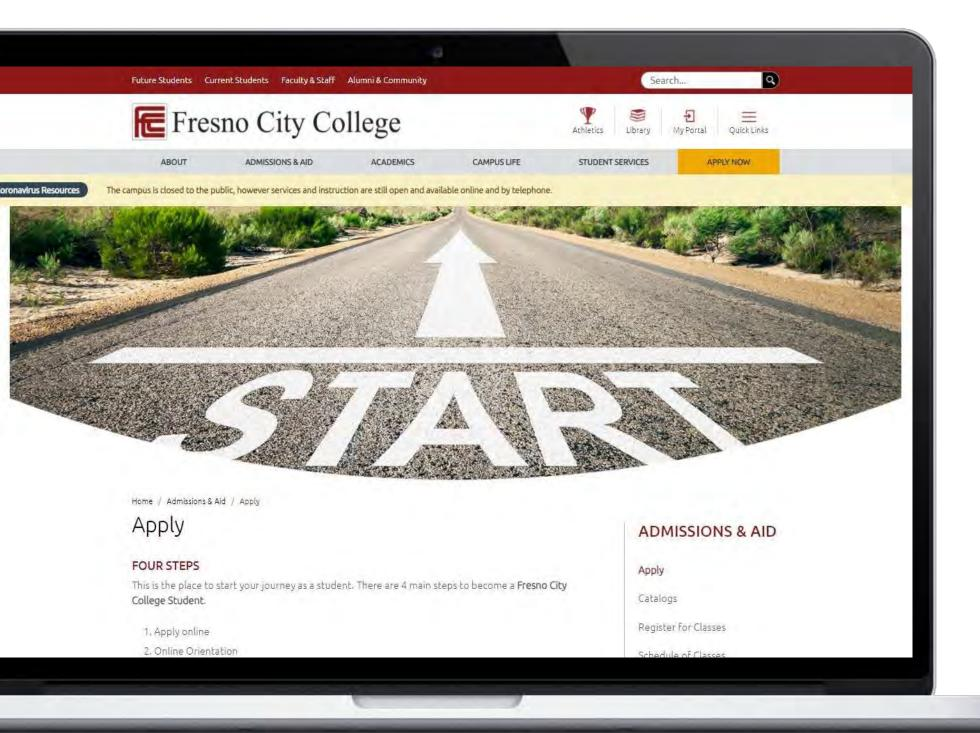
FINISH THE ORIENTATION

Once you reach the congratulations page, you have successfully completed the orientation.

You can complete the optional survey by clicking on the survey link.



HOW TO BECOME A RAM



Sept - Nov

Apply Online through CCCApply

Oct - Mar

 Fill out the FAFSA or CADAA for Financial Aid

Dec - Jan

Complete the online orientation

Jan - April

 Meet with a counselor to plan your classes (Student Education Plan, SEP)

April - May

 Register for your classes using your SEP WHY FCC?

WE ARE HERE TO HELP!

- We partner with your high school to help you (Registration-to-Go, RTG)
- Contact us at 559-442-8225 or <u>collegerelations</u>
 @fresnocitycollege.edu
- Outreach Staff, Counselors, and Student Ambassadors to guide you





